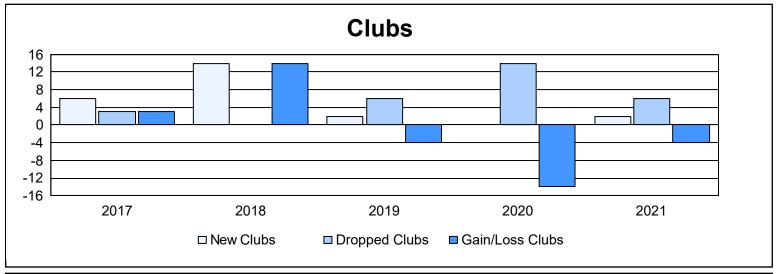
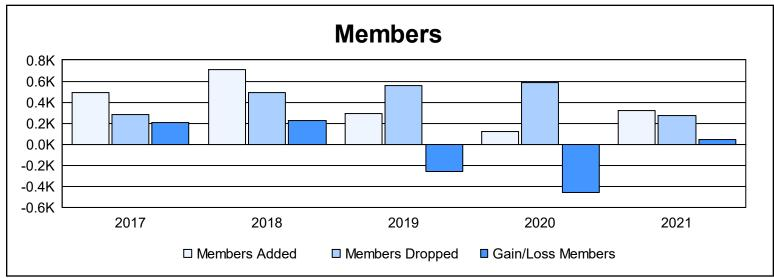
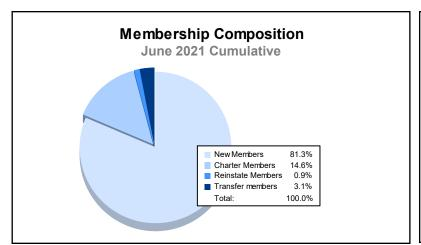
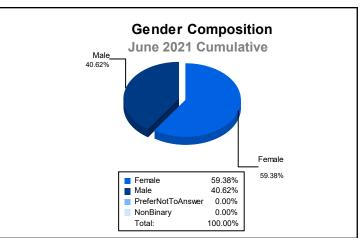
District O 2 As of June 2021 Cumulative

Year	New Clubs	Dropped Clubs	Gain/ Loss Clubs	New Members	Charter Members	Reinstate Members	Transfer Members	Total Member Added	Total Members Dropped	Gain/ Loss Members
2016-2017	6	3	3	329	143	3	13	488	284	204
2017-2018	14	0	14	340	366	4	2	712	487	225
2018-2019	2	6	-4	224	57	5	6	292	555	-263
2019-2020	0	14	-14	107	1	5	10	123	584	-461
2020-2021	2	6	-4	261	47	3	10	321	274	47
Average	5	6	-1	252	123	4	8	387	437	-50









MBR0065 Page 2 of 2 5/10/2022 2:54:03AM